
# **Financial Literacy**

# My Money & Me





### Agenda

- Getting started What does money mean to you?
- 2. My Money and Me: Wages and Payslips
- **3.** My Money and Me: Living Costs
- 4. Wrap up and Reflection





## Getting started



### What does money mean to you?

Create a mind map: fill it with everything you associate with budgeting or finance

- Think about what you already know about personal finance
- What words or questions do you associate with managing your money?





### Where do I start?

Financial literacy will apply throughout your life: you have probably already had some experience of managing your money

- Here are some examples of new experiences of financial literacy you might have/have had:
  - As a **child**: getting **pocket money** or gifts from relatives, or keeping a piggy bank
- As a **teenager**: getting a **part time job** for some spending money
- Going to university or going travelling
- Getting your first full time job
- Making a big investment such as a car or a home
- Having a **child**
- Adjusting to new financial circumstances when you experience a big life change
- Managing your pension to support you when you retire

It is important to understand the principles of financial literacy to help you through these different life situations. These will guide you in your approach to new financial challenges.



# Wages

### Starter Activity: Can you afford it?

You want to go on holiday with your friends for a week. The trip will cost you around £700.

You are going to save up your wages from your job that pays you £10 an hour. If you work 70 hours, in 2 weeks you will have earned £700.

Discuss in pairs for 2 minutes:

- In 2 weeks, will you have enough money to pay for the trip?
- What other factors in your life might you need to consider when thinking about whether you can afford the trip?



### Starter Activity: Can you afford it?

### Did anyone consider...

- Income tax
- National insurance
- Student loans
- Pension contributions
- Necessary expenses
- Household bills



### Payslip and wages

## Here is an example of a payslip?

**National Insurance:** money that you pay to the government in order to qualify for certain benefits, as well as a state pension

**Tax code:** this is used by your employer to work out how much income tax you should be paying

Accountants for Al		numb social	National Insuran er tracks your security butions and tax		AYSLIP	The current tax year runs from 6 April 2022 - 5 April 2023
1232 Right Lane, London. SI	1 W23, United Kin	igdo paym				
Phone: +44 7895 32375						
Email: joe.deals@accountar	ntsforall.com					
EMPLOYEE INFORMATIO	DN					
			PAY DATE	PAY TYPE	PERIOD	
Joe Deals			06/11/2023	WEEKLY	WK 34	
12 Consult Lane			PAY ROLL #	NI NUMBER	TAX CODE	
London, SE11 2E2			32564	AT 33 23 12	NN29	
Phone +44 000 000						The amount
Joe.deals@accountants	iorall.com					you earn in a month
EARNINGS	HOURS	RATE	CURRENT	YTD	4	
Standard Pay	40	15.50	620.0	00	620.00	
Overtime Pay	6	19.25	115	.5	115.5	
Holiday Pay	4	14.75	59.0	0	59.00	
Basic Pay	NI).	2010-042	1850.0	0	1850.00	
Commission and Bon	nus		300.0	0	300.00	
Expenses	20m3		2	-		
	G	ROSS PAY	£2944.50	£2944.	50	
DEDUCTIONS		CUPPEN	т	VTD		
DEDUCTIONS		CURREN	261	YTD	200.02	
PAYE Tax		CURREN	200	.00	200.00	
PAYE Tax National Insurance		CURREN	200 50	0.00	50.00	
PAYE Tax National Insurance Pension		CURREN	200 50 35	0.00 0.00	50.00 35.00	
PAYE Tax National Insurance		CURREN	200 50 35	0.00	50.00	The amount
PAYE Tax National Insurance Pension		CURREN	200 50 35	0.00 0.00	50.00 35.00	The amount pay in tax,
PAYE Tax National Insurance Pension Student Loan	DEDUCTIONS	CURREN	200 50 35	0.00 0.00 0.00 0.50	50.00 35.00	The amount pay in tax, national insu pension contributions student loan

### Income Tax

If you earn over a certain amount, part of your salary will be deducted as income tax: Personal allowance: currently,

The amount that you pay in Income Tax is dependent on:

- how much income you earn above your Personal Allowance (£12,570)
- how much of your income falls within each tax band

Band	Taxable income	Tax rate
Personal allowance	Up to £12,570	0%
Basic rate	£12,571 to £50,270	20%
Higher rate	£50,271 to £125,140	40%
Additional rate	Over £125,140	45%

you can earn up to £12,570 before you start paying income tax

You do not get a Personal Allowance on taxable income over £125,140

£

### Income Tax

#### These tax rates are marginal

If you earn above the threshold for a tax band, your entire income won't be taxed at that higher rate, just the amount that you earn over the threshold.

For example: if you earned £50,370, only £100 of your income would be taxed at 40%.

Band	Taxable income	Tax rate
Personal allowance	Up to £12,570	0%
Basic rate	£12,571 to £50,270	20%
Higher rate	£50,271 to £125,140	40%
Additional rate	Over £125,140	45%

Your turn: if you earned £22,571 in a year, how much of that income would be taxed at a rate of 20%?

My Money and Me

PwC


### Income Tax

#### These tax rates are marginal

If you earn above the threshold for a tax band, your entire income won't be taxed at that higher rate, just the amount that you earn over the threshold.

• For example: if you earned £50,370, only £100 of your income would be taxed at 40%.

Band	Taxable income	Tax rate
Personal allowance	Up to £12,570	0%
Basic rate	£12,571 to £50,270	20%
Higher rate	£50,271 to £125,140	40%
Additional rate	Over £125,140	45%



**Your turn:** if you earned £22,571 in a year, how much of that income would be taxed at a rate of 20%?

**Answer:** £10,000 would be taxed at a rate of 20%, because that's how much income you have earned above your personal allowance.

### National Insurance

Another portion of your salary might be deducted as National Insurance. Once you are over 16, you pay National Insurance if:

- you are an employee earning over £242 a week
- you are self-employed and make a profit of over £12,570 per year

If you are employed, your national insurance payments go towards:

- State pensions
- Jobseeker's allowance
- Contribution based Employment and Support allowance
- Maternity allowance
- Bereavement support payment

As an employee, you will pay national insurance at these rates:

Your pay	Class 1 National Insurance rate
£242 to £967 a week (£1048 to 4189 a month)	10%
Over £967 a week (£4189 a month)	2%

PwC

### Wages and Payslips

When thinking about your salary and what you can afford to spend it on, it is important that you consider these deductions, as well as others such as student loans and voluntary pension contributions.

As well as this, there may be other non-negotiable expenses that you have to pay before you can start spending your disposable income...





# Living Costs

### Accommodation

When thinking about your income, it's important to consider how much of that will have to be spent on your living costs.

A large portion of this may go into paying for your accommodation, whether this is through rent, a mortgage, or bills.

Discuss in groups (3 minutes): what might be some of the pros and cons of:

- renting a home
- being a homeowner



### Living costs

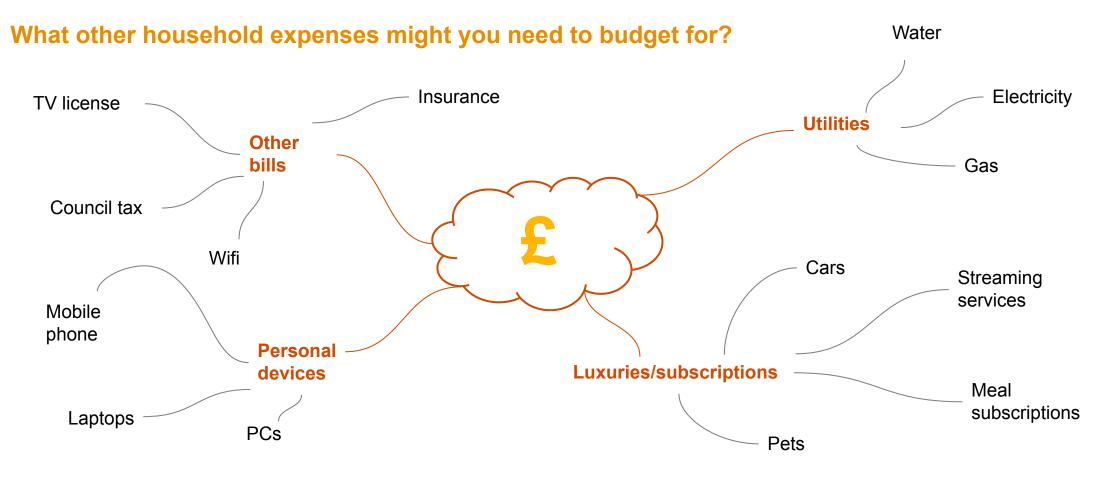


#### What other household expenses might you need to budget for?



In your pairs, use the above headings to think about the other household expenses you might encounter (3 minutes).

### Living costs



In your pairs, use the above headings to think about the other household expenses you might encounter (3 minutes).



## Wrap up and Reflection



### Wrap up activity: Can you afford it?


Look back at your starter: considering all the costs we have just discussed, what do you think now?

You want to go on holiday with your friends for a week. The trip will cost you around £700.

You are going to save up your wages from your job that pays you £10 an hour. If you work 70 hours, in 2 weeks you will have earned £700.

- In 2 weeks, will you have enough money to pay for the trip?
- What other factors in your life might you need to consider when thinking about whether you can afford the trip?
- Why might it take you longer than 2 weeks to save up for the trip?

**Extension**: what is a more realistic time frame?



### Reflection

# Choose one of the following questions to answer...

- Why is it important to understand the breakdown of your wages?
- What deductions to your salary do you need to accommodate for when budgeting?
- What are some examples of non-negotiable household expenses?



# Thank you

pwc.co.uk

Disclaimer: This content is for general information purposes only, and should not be used as a substitute for consultation with professional advisors. Information available here is not to be relied upon as professional advice or for the rendering of professional services. Certain links in this Site connect to other Web Sites maintained by third parties over whom PricewaterhouseCoopers LLP has no control. PricewaterhouseCoopers LLP makes no representations as to the accuracy or any other aspect of information contained in other Web Sites.

© 2023 PricewaterhouseCoopers LLP. All rights reserved. 'PwC' refers to the UK member firm, and may sometimes refer to the PwC network. Each member firm is a separate legal entity. Please see www.pwc.com/structure for further details.